

NEHRU COLLEGE OF ENGINEERING AND RESEARCH CENTRE

NAAC 'A' ACCREDITED & ISO 9001:2015 CERTIFIED INSTITUITON



STUDENT SATISFACTION SURVEY: 2021-22

SURVEY ANALYSIS REPORT

Introduction

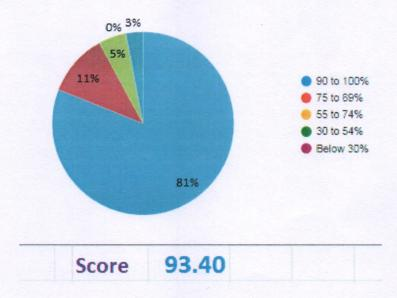
The Survey was conducted with 28 questions, through Google Forms. 940 students responded to the survey. The Analysis for the 27 Quantitative questions are summerised below, with PieCharts. Response Screenshot for 28th Question (qualitative in nature) is also included. Overall rating is quoted by the end of the report.

SURVEY FORM SCREENSHOT

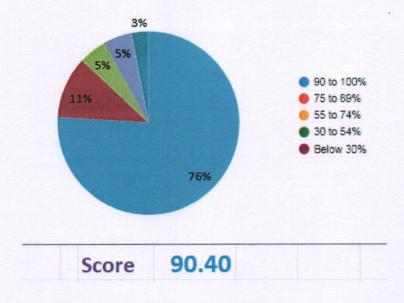
Student Satisfaction Survey NEHRU COLLEGE OF ENGINEERING AND RESEARCH CENTRE	
feedback@ncerc.ac.in (not shared) Switch account.	☼ Draft save
* Required	
Name of Student *	
Your answer .	
Year of Study *	
Choose	
Branch *	
Choose	
University ID	
Affiliated University	
Choose	



1. To what extent, the Institutional Vision and Mission as well as the Program Vision and Mission are disseminated in the strategic location of the campus and classrooms?

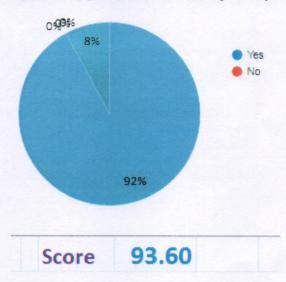


2. How much of the curriculum and syllabi as prescribed by the affiliating University are covered in the Discipline in which you are studying?

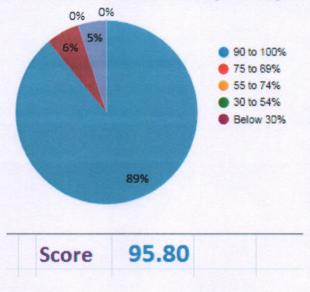




3. Whether Teaching learning process covers the topics beyond the syllabus?



4. What percentage of teachers are effectively communicating domain knowledge using IT skills and Soft Skills in the Teaching Learning Process?

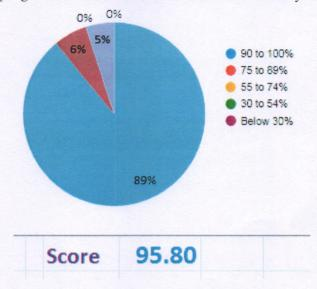




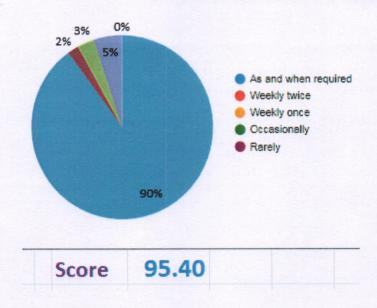
PRINCIPAL
Nehru College of
Engineering and Research Centre
Pampady, Thiruvilwamala, Thrissur Dt.

Pin - 689 597, Kerala

5. Do the teachers take effort to build-up the expected curricular competencies, programme outcomes and course outcomes in you?

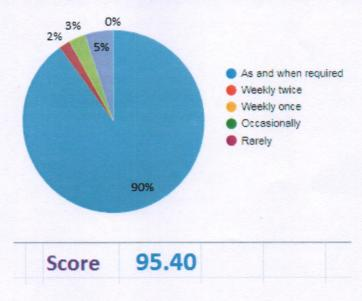


6. To what extent, your mentor/guide assists you in academics?

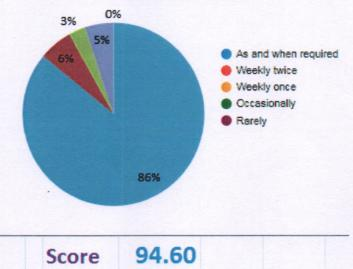




7. To what extent, your mentor/guide assists you in research activities?

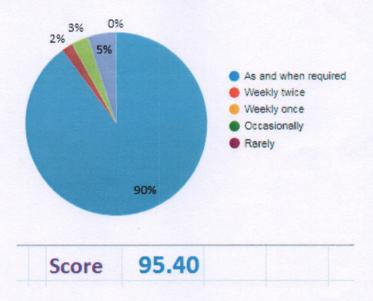


8. To what extent, your mentor/guide assists you in co-curricular , extra-curricular and other tasks assigned to you?

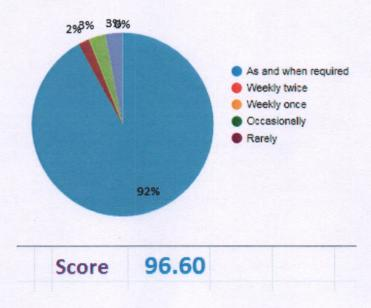




9. To what extent is the mentoring process in your institution beneficial to you for cognitive growth?



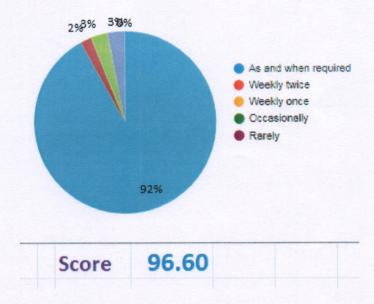
10. To what extent is the mentoring process in your institution beneficial to you for social growth?



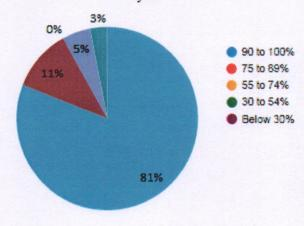


13

11. To what extent is the mentoring process in your institution beneficial to you for emotional growth?



12. To what extent research facilities related to your discipline have been made available to you?

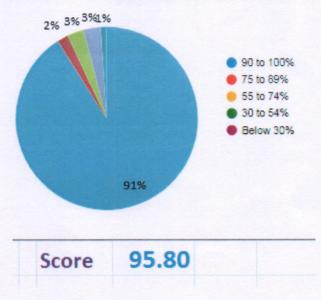




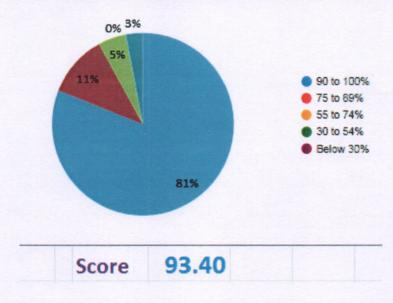
Score


92.40

13. What extent of training are you provided with, in the advanced technology and highend equipment facility, skill lab and simulation facility related to your discipline?



14. What percentage of teachers use ICT-enabled resources like learning management system (LMS), web-based learning and National e-resources?

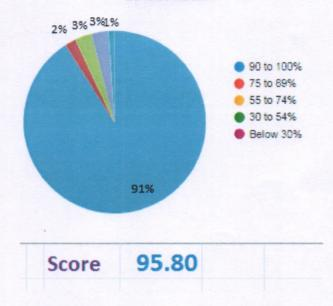




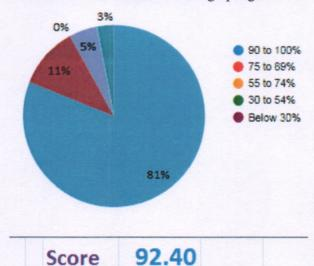
Neny PRINCIPAL
Engineering Mehru-Sollege Clentre
Pampagineering and Research DC ontre
Pampagineering and Research DC ontre

Pin - 680

15. What is the extent of opportunities given to you for Industry Institution Interaction, Training at centres of excellence and corporate management skills for your career advancement?



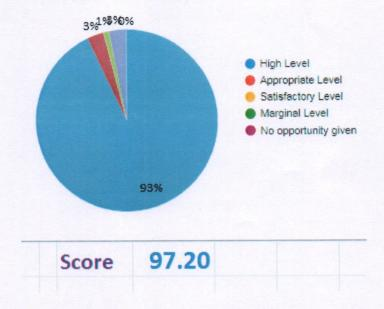
16. What is the extent of opportunities given to you for participating in international conferences and student exchange programmes?



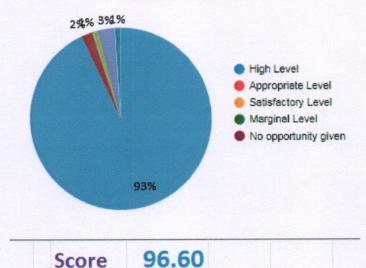
PAMPADY THIRLIVILMANALA, THAISSUR DT.

PRINCIPAL
Nehru College of

Engineering and Research Centre Pampady, Thiruvilwamala, Thrissur Dt. Pin - 686 597, Kerala 17. What is the level of opportunities provided by your institution to develop entrepreneurship skills, startups and Incubation?

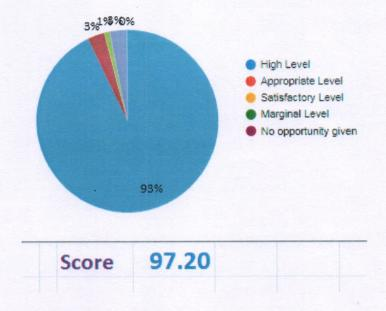


18. What is the level of value-added courses / training given by your institution in the area of professional ethics and values, community services and development of innovative products?

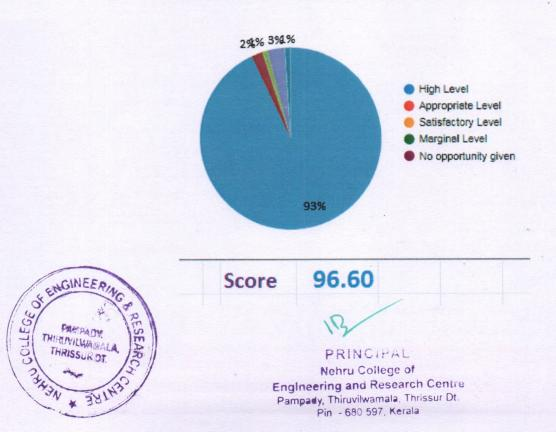




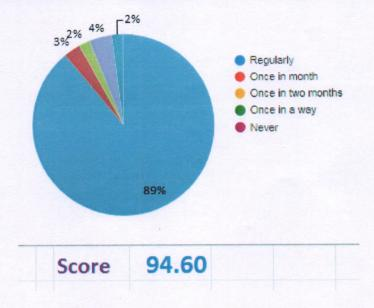
19. What level of orientation and induction training is given by your institution to undertake NAAC, NBA, NIRF and other standardization Process?



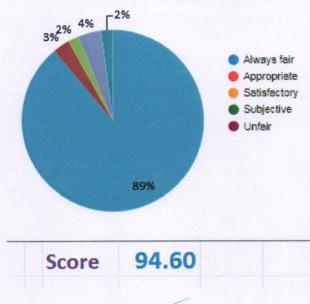
20. To what extent you are trained in the organization for conferences, seminars, workshops, symposia, new facilities and institutional resource generation activities?



21. How frequently your performance in academics, research achievements, and extra and co-curricular activities are discussed and reviewed with you by the teachers?

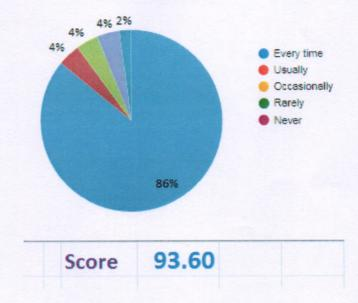


22. What is your assessment about the transparency of the continuous internal assessment system adopted by the teachers?

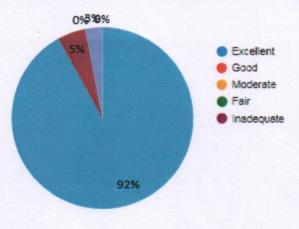




23. Do your teachers enable you to identify your strengths and weaknesses and help you to develop your strengths and overcome your weaknesses by providing timely counseling and care?



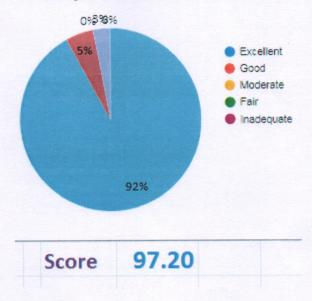
24. How do you rate the overall infrastructural facilities of your institution?



Score 97.20



25. How do you rate the sports, arts, cultural facilities of your institution?

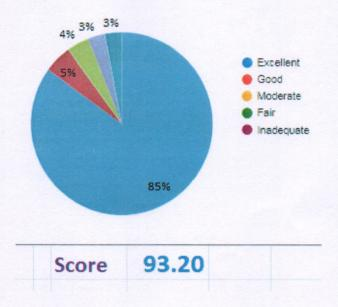


26. What is your assessment about the placement and training provided in your institution?





27. What is your assessment about the overall functioning of the institution?



28. Give three suggestions to improve the overall teaching, learning, evaluation, training, research and infrastructural support in your institution

This question seeks suggestions from students to improve Quality of Institution, and the Sample Screenshot is included below.



Overall Score

X					
File Home Insert Page Layou					
		Copy +	Calibri		
	Pas	Format Painter	B I <u>U</u>	-	
		Clipboard 5		F	
		O20 -	- (=	f _x	
	4	Α	В		
	1	Score 1	93.40		
	2	Score 2	90.40		
	3		93.60		
	4	Score 4	95.80		
	5	Score 5	95.80		
	6	Score 6	95.40		
	7	Score 7	95.40		
	8	Score 8	94.60		
	9	Score 9	95.40		
	10	Score 10	96.60		
	11	Score 11	96.60		
	12	Score 12	92.40		
	13	Score 13	95.80		
	14	Score 14	93.40		
	15		95.80		
	16	Score 16	92.40		
	17	Score 17	97.20		
	18	Score 18	96.60		
	19	Score 19	97.20		
	20	Score 20	96.60		
	21	Score 21	94.60		
	22	Score 22	94.60		
	23	Score 23	93.60		
	24	Score 24	97.20		
	25	Score 25	97.20		
	26	Score 26	92.40		
	27	Score 27	93.20		
	28	Average Score	94.93		
	29		r		

Analyzing the 27 quantitative scores, the Overall score of Survey is found to be **94.93**

THIRRY IN THIR OF THE STATE OF

PRINCIPAL